

## REVERSIBLE METAL SHELF - 300MM DEEP

#### 89000K

Reverse the shelf to transform from flat to face out display. Mounting pins supplied.

To use as top display shelf, the shelve must be placed on the second pin from the back. See highlight on previous page.

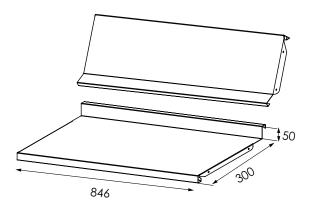


**5-6** face out display

40 spine out display



0.8 - Lineal metres



# of of

### MINI DISPLAY SHELF - 200MM DEEP

#### 712-220

Designed for smaller books and DVD display. Mounting pins supplied.



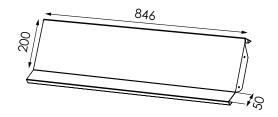
**5-6** - Book capacity\*




6 DVDs - Standard size



**0.8** - Lineal metres





## \* Book capacities are approximate only and vary depending on collection

## BOTTOM SHELF OVERLAY

#### 89008 (WITH FRONT LIP) 89008NL (NO FRONT LIP)

Slides onto the bottom shelf of Expressions bays to enhance presentation. Available with overhanging lip or no overhanging lip, allowing the laminate finish to show through.



**5-6** - face out display

40 - spine out display



0.8 - Lineal metres

